Smart

اللغة الإنجليزية

المرحلة الابتدائية الصف السادس الابتدائي الفصل الدراسي الثاني



English Language

Sixth Elementary Grade

Second Term





- 1- Out and about.
- 2- Where were you yesterday?
- 3- On holiday
- 4- The world around us

























next to

opposite

between



Next Main Page

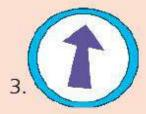
Previous





On the street

Look to the left, look to the right Then, look to the left again.



What do you see?
What do you see on the street?
Do you see a car? No, no. Do you see a bike? No, no.
Do you see anything? No, no, no.




Then, cross the street,
go straight, go straight
Out and about and off to school
Turn right, turn left, but don't be late.
Turn right, turn left, but don't be late.





Listen again and number 1-4.





Look!

- Where's the zoo?
- It's opposite the park.
- How do I get there?
- Go straight. Turn right. Then, turn left.



Where's...? Prepositions of place

Where's the library?


The mosque is next to the library.



It's next to the mosque.

It's opposite the supermarket.

It's between the mosque and the toy shop.





Asking for and giving directions

Where's the hospital?

How do I get there?

It's between the toy shop and the police station.

First, go straight. Turn right and then, turn left.



📵 Look and give directions. Use the prompts given. 🚳



Where's the ...?

How do I get there?

It's next to / opposite / between the...

Go... Then, turn...





YOU ARE HERE
















🚺 Listen and read. 🚳


















Look!

100 = one hundred 200 = two hundred 300 = three hundred

400 = four hundred 500 = five hundred 600 = six hundred

Next

700 = seven hundred 800 = eight hundred 900 = nine hundred 1000 = one thousand



Numbers

100 = one hundred
200 = two hundred
300 = three hundred
400 = four hundred
500 = six hundred
700 = seven hundred
800 = eight hundred
900 = nine hundred
1000 = one thousand



Read activity 1 and complete.

stickers chocolate collections coins stamps

- 1. Reema and Fatima are talking about their _______ collections
- ② 2. Fatima has got 400 _____stickers
- 3. Reema collects ______ stamps _____ and _____ coins
- **4.** Fatima has got _____ coins.













a. 700

b. 200

c. 500

d. 900



Listening transcript

- **Boy 1:** How many comics have you got?
- Boy 2: 500.
- Boy 1: Wow! 500 comics!
- Boy 2: Yes. I like comics!
- **Boy 1:** What about stickers?
- Boy 2: I have got 200 stickers.
- **Boy 1:** And have you got any coins?
- Boy 2: Yes. I have got 700.
- **Boy 1:** 700 coins!
- **Boy 2:** Yes. And I have got a big collection of stamps. I've got 900.

What do you collect? Tick (
(
(
). Then, ask and answer.







throw rubbish in the rubbish bin





mobile phone





museum









swimming pool





Next Main Page

Previous

1 Listen and read. Then match the rules (1–4) to the places (a–d).

RULES, RULES, RULES!

There are rules every where we go. At home, in class and in the places we visit. Here are some rules for different places.

Don't wear
shoes.
Turn off your
mobile phones.
Don't eat
or drink.

Have a shower

before swimming.

Don't run.

3 **a**

Don't touch. Don't take pictures.

2 (

Be quiet.
Don't eat or drink.
Throw rubbish in the rubbish bin.

Be quiet.
Listen to him.
Take out your books and open them.

4



Social

Studies





Next Main Page

Previous

Look!



Be quiet.



Don't take pictures.

 $\begin{array}{ccc} I & \rightarrow & \text{me} \\ \text{You} \rightarrow & \text{you} \\ \text{He} & \rightarrow & \text{him} \\ \text{She} \rightarrow & \text{her} \\ \text{It} & \rightarrow & \text{it} \\ \end{array}$

We \rightarrow us You \rightarrow you They \rightarrow them



Imperatives

Affirmative	Negative
Be quiet. Turn off your mobile phones. Sit down.	Don't talk. Don't take pictures. Don't eat or drink.



Subject personal pronouns		Object pronouns
<u>)</u>	->	me
You	\rightarrow	you
He	\rightarrow	him
She	\rightarrow	her
It	→	it
We	\rightarrow	us
You	\rightarrow	you
They	→	them

We use Subject pronouns (I, You, He ...) as subjects of sentences, e.g. We listened to the teacher.

We use Object pronouns (me, you, him ...) as objects of sentences, e.g. We listened to **him**.



2 Listen and number (1-5).











Listening transcript

- 1. Be quiet in the hospital.
- 2. Turn off your mobile phones in the mosque.
- 3. Throw rubbish in the rubbish bin.
- 4. Don't eat in class.
- 5. Don't take pictures in the museum.



Look at activity 2 and write. Use don't where necessary.

Next

throw eat turn off take pictures be quiet

a	Don't eat	in class.
b	Throw	rubbish in the rubbish bin.
c	Be quiet	in the hospital.
d	Turn off	your mobile phones in the mosque.
e.	Don't take pictures	in the museum.



O Look, read and write.

him me them it



There they are! I can see ____**them**___



He's strong! Look at _____!



I'm talking to you! Listen to ______!



Oh, the cat's hungry! Look at _____!



Make your own classroom rules with your partner. Then report to the class. 🚳



C	lassroom rules
2	
·	
_	
17	
1	
-	







It's half past two.
It's two thirty.



It's a quarter to three. It's two forty-five.



It's a quarter past eleven. It's eleven fifteen.



U Listen and read. Then play. Use the cut-outs on page 119.
















































Listen and chant.



In the house

The boys have got many toys
But they play with their coins.
The boys play with coins
And they make a lot of noise.

Sit down, boys.

Play only with your toys.

And don't make noise.

Don't make noise!



The secret tunnel

















When they open the tunnel door, the children see... Grandmother's garden. Grandmother? Welcome back, children. It's a big tunnel, right? Do you know about the tunnel? Of course I do. Sit down and have some biscuits. Let me tell you about the tunnel...



Look and write.





Look, read and write.

don't turn have be throw take



Throw rubbish 2. Don't take in the rubbish bin. pictures.





3. **Turn** off your mobile phones.



4. Don't or drink.



_eat 5. ___**Be** _ quiet.



6. **Have** a shower before you swim.

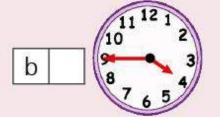


Listen and number (1-4). Then write the time.

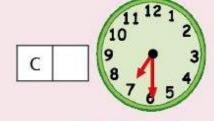




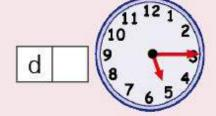
1. It's five o'clock.



2. It's a quarter to 3. It's half past four.



seven.

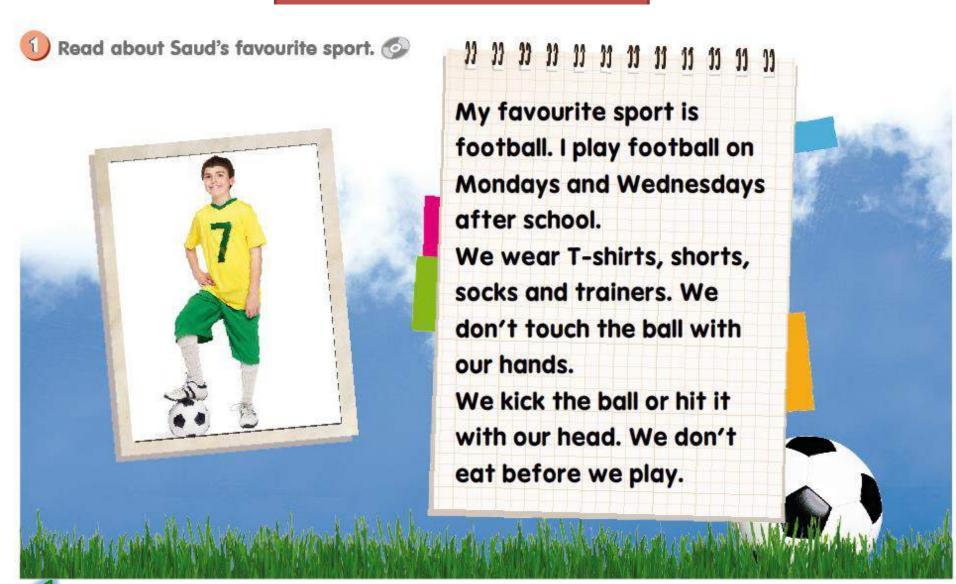


4. It's a quarter past five.

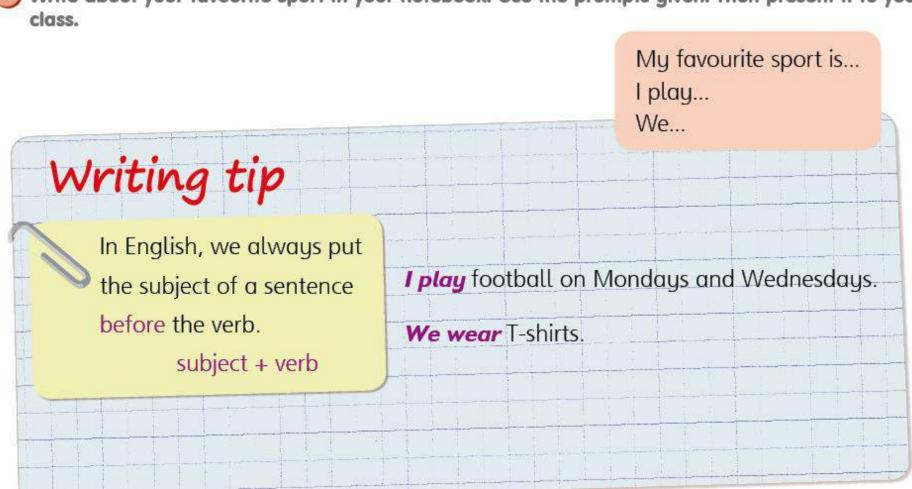


Listening transcript

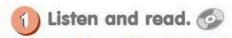
- 1. A: What's the time?
 - **B:** It's half past seven.
- 2. A: What's the time?
 - **B:** It's a quarter to four.
- 3. A: What's the time?
 - **B:** It's a quarter past five.
- 4. A: What's the time?
 - **B:** It's five o'clock.



Write about your favourite sport in your notebook. Use the prompts given. Then present it to your class.







Do you like museums?



The Buraidah Museum is in Qassim, Saudi Arabia. There is a library with 6,000 books about Saudi Arabia, stamps, coins and photos about the history of the KSA. There are also photos of King Abdulaziz. One of his cars is there, too.

Visit the museum from 8:30 in the morning to 12:30 in the afternoon and from 4:30 to 9:30 at night.





The Bank of England Museum is in London, UK. This museum is about the history of the Bank of England. It's over 300 years old. Here, you can see books, paintings, coins and photos. Children can play games there, too.

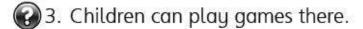
Visit the museum from Monday to Friday, from 10 in the morning to 5 in the afternoon. Don't take pictures in the museum.



Read activity 1 and write M for Buraidah Museum, E for Bank of England or B for Both.









E

4. You can visit this museum at 9:00 in the morning.




5. Don't take pictures in this museum.

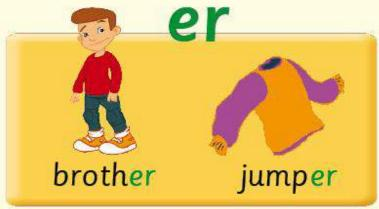




1 Listen and say.









2) Listen and chant.



Our farm

This is my brother
with the yellow jumper.
He's in our car
With his friend, Ammar.

This is our farm
We've got forty horses,
Camels, goats and cats
And twenty-four ducks.